

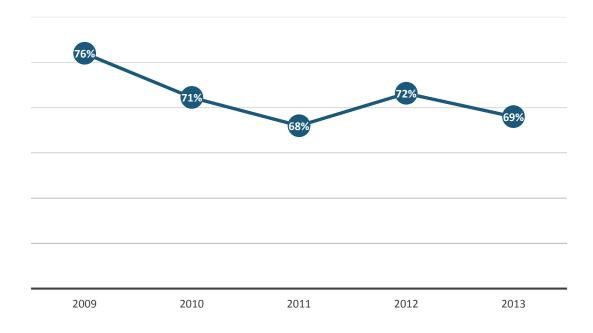
Cohort Achievement Measures

The Cohort Achievement Measures is a simplified way to think about and measure student success. Fall cohorts of entering students, both first-time in college and new transfers attending full-time or part-time, are tracked. If at the end of their third year, they have **completed a degree or certificate**, are **still enrolled and in good standing** (have a cumulative GPA of at least 2.0), or are **no longer enrolled but were in good standing when they left**, they are included in the success rate.

College of the Mainland's most recent success rate for the 2013 cohort is **69%**.

Cohort Achievement Measures

Cohort Success Rates

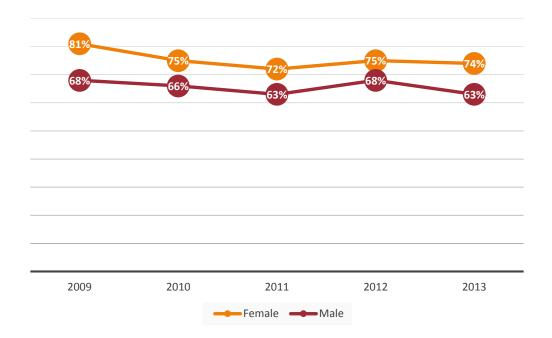


Detailed Breakdown

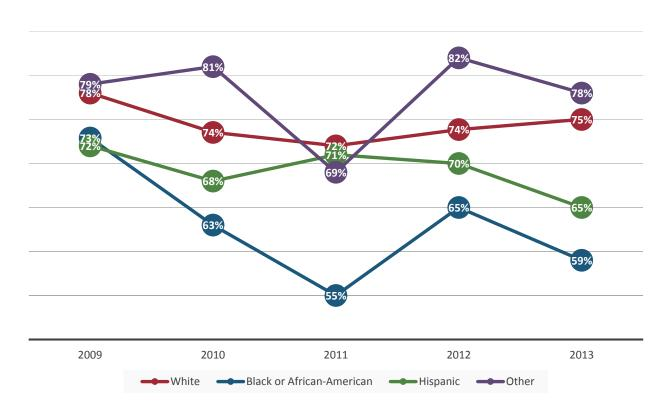
	Cohort									
	2009		2010		2011		2012		2013	
Status	Ν	%	N	%	Ν	%	Ν	%	Ν	%
Completed Associate	126	13%	97	9%	108	11%	118	13%	130	15%
Completed Certificate	44	5%	49	5%	36	4%	53	6%	61	7%
Still enrolled and in good										
standing	200	21%	225	21%	159	17%	192	22%	170	19%
No longer enrolled, but were										
in good standing when they										
left	354	37%	388	36%	346	36%	274	31%	254	29%
Successful	724	76%	759	71%	649	68%	637	72%	615	69%
Still enrolled but not in good										
standing	50	5%	61	6%	54	6%	56	6%	61	7%
No longer enrolled and not in										
good standing when they left	181	19%	245	23%	250	26%	195	22%	212	24%
Unsuccessful	231	24%	306	29%	304	32%	251	28%	273	31%
Cohort Total	955	100%	1,065	100%	953	100%	888	100%	888	100%

Prepared by Office of Planning, Effectiveness, Analytics, and Research, 10/05/16 Source: OPEAR files and Colleague- Student.Acad.Cred

Success Rates by Gender



Success Rates by Race



Prepared by Office of Planning, Effectiveness, Analytics, and Research, 10/05/16 Source: OPEAR files and Colleague- Student.Acad.Cred